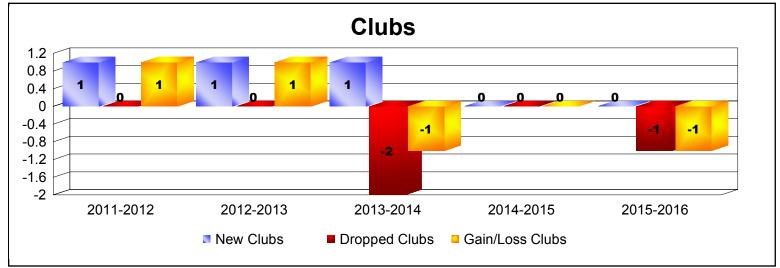
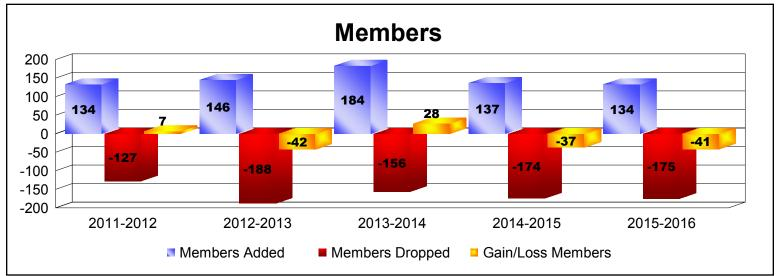
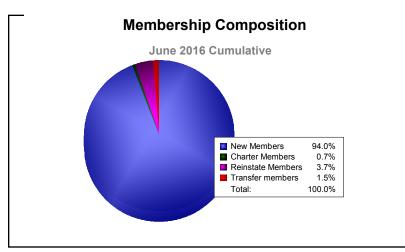
District 33 Y

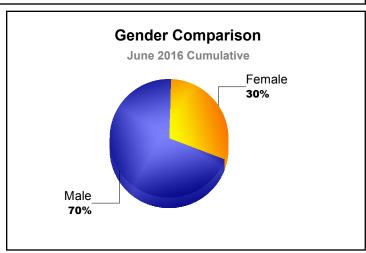
As of June 2016 Cumulative

Year	New Clubs	Dropped Clubs	Gain/ Loss Clubs	New Members	Charter Members	Reinstate Members	Transfer Members	Total Member Added	Total Members Dropped	Gain/ Loss Members
2011-2012	1	0	1	109	20	3	2	134	-127	7
2012-2013	1	0	1	107	24	11	4	146	-188	-42
2013-2014	1	-2	-1	144	23	9	8	184	-156	28
2014-2015	0	0	0	124	0	10	3	137	-174	-37
2015-2016	0	-1	-1	126	1	5	2	134	-175	-41
Average	1	-1	0	122	14	8	4	147	-164	-17









MBR0065 Page 1 of 1 9/15/2016 10:46:18AM